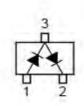


## MMBD1203 SWITCHING DIODES

#### **FEATURES**

Fast Switching Speed For General Purpose Switching Applications High Conductance





Marking Code: A7 SOT-23 Plastic Package

#### Absolute Maximum Ratings ( $T_a = 25$ °C)

Parameter	Symbol	Value	Unit
Repetitive Peak Reverse Voltage	$V_{RRM}$	85	V
Continuous Reverse Voltage	V <sub>R</sub>	75	V
Continuous Forward Current (Double Diode Loaded)	I <sub>F</sub>	125	mA
Continuous Forward Current (Single Diode Loaded)	I <sub>F</sub>	215	mA
Repetitive Peak Forward Current	I <sub>FRM</sub>	450	mA
Non-repetitive Peak Forward Surge Current at t = 1 s at t = 1 ms at t = 1 µs	I <sub>FSM</sub>	0.5 1 4.5	А
Power Dissipation	P <sub>tot</sub>	350	mW
Junction Temperature	T <sub>j</sub>	150	°C
Storage Temperature Range	T <sub>stg</sub>	- 65 to + 150	°C

#### Characteristics at T<sub>a</sub> = 25 °C

Parameter	Symbol	Max.	Unit
Forward Voltage at $I_F = 1$ mA at $I_F = 10$ mA at $I_F = 50$ mA at $I_F = 150$ mA	V <sub>F</sub>	0.715 0.855 1 1.25	V
Reverse Current at $V_R$ = 25 V at $V_R$ = 75 V at $V_R$ = 25 V, $T_j$ = 150 °C at $V_R$ = 75 V, $T_j$ = 150 °C	I <sub>R</sub>	30 1 30 50	nA µA µA µA
Diode Capacitance at $V_R = 0$ , $f = 1$ MHz	C <sub>d</sub>	1.5	pF
Reverse Recovery Time at $I_F = I_R = 10$ mA, $I_R = 1$ mA, $R_L = 100$ $\Omega$	t <sub>rr</sub>	4	ns



# **Typical Characteristics**

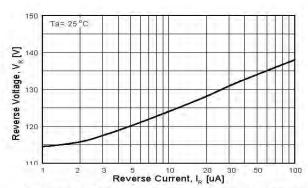


Figure 1. Reverse Voltage vs Reverse Current BV - 1.0 to 100uA

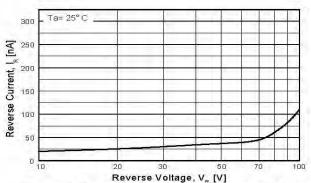


Figure 2. Reverse Current vs Reverse Voltage IR - 10 to 100 V

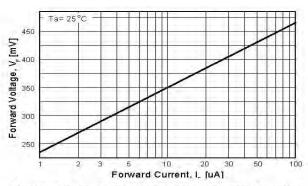


Figure 3. Forward Voltage vs Forward Current VF - 1.0 to 100 uA

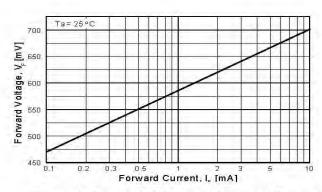


Figure 4. Forward Voltage vs Forward Current VF - 0.1 to 10 mA

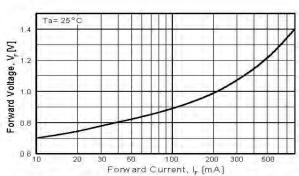


Figure 5. Forward Voltage vs Forward Current VF - 10 - 800 mA

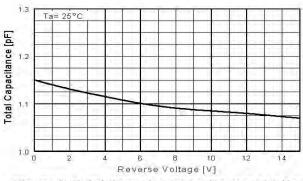
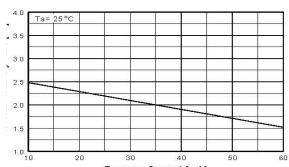


Figure 6. Total Capacitance vs Reverse Voltage



Reverse Current [mA]
Figure 7. Reverse Recovery Time
vs Reverse Current
TRR - IR 10 mA vs 60 mA

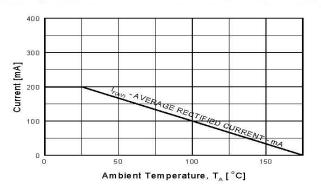


Figure 8. Average Rectified Current  $(I_{F(AV)})$  versus Ambient Temperature  $(T_A)$ 



## **PACKAGE OUTLINE**

## Plastic surface mounted package; 3 leads

**SOT-23** 

